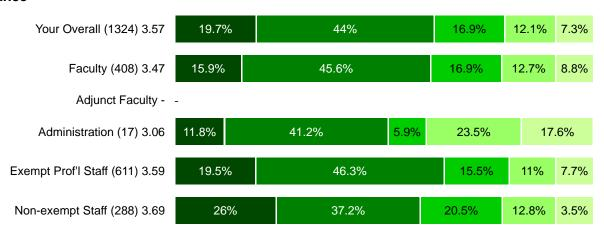


University of Denver

Benefit Satisfaction Report

	Very Satisfied	Satisfied	Neutral	Dissatisfied	Ver Dissati	_
Average All Statements (1-28)						
Your Overall (1650) 3.69	20.3%	42.4	%	26.3%	7.7%	3.4%
Faculty (466) 3.54	16.6%	39.7%		29.4%	9.3%	5%
Adjunct Faculty (108) 0	0%	0%	0%	0%	0%	6
Administration (21) 3.78	28.9%	3	3%	28.4%	6.6%	3.2%
Exempt Prof'l Staff (716) 3.76	22.1%	44.	.3%	24.1%	6.7%	2.9%
Non-exempt Staff (339) 3.73	21%	42.7	' %	26.6%	7.6%	2.2%

1. Medical Insurance





University of Denver

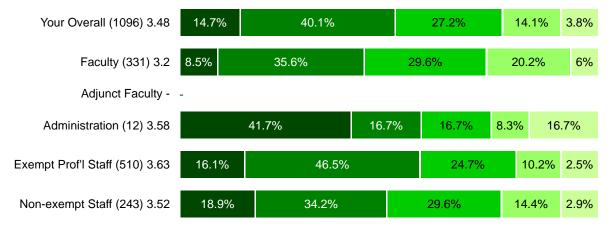
Benefit Satisfaction Report

Very Satisfied	Satisfied	Neutral	Dissatisfied	Very Dissatisfied

2. Dental Insurance



3. Vision Insurance





Dissatisfied

Very

University of Denver

Benefit Satisfaction Report

	Satisfied			Dissati	stied
4. Short-Term Disability Benefits					
Your Overall (1088) 3.73	16.2%	46.4%	33.1%	3.3%	6 1%
Faculty (321) 3.62	14%	42.7%	36.8%	4.7%	1.9%
Adjunct Faculty -	-				

Very

Administration (15) 3.67 13.3% 40% 46.7% 0% 0% Exempt Prof'l Staff (517) 3.79 17.2% 48.9% 30.4% 2.7% 0.8%

Satisfied

Neutral

Non-exempt Staff (235) 3.77 17% 46.4% 33.2% 3% 0.4%

5. Long-Term Disability Benefits



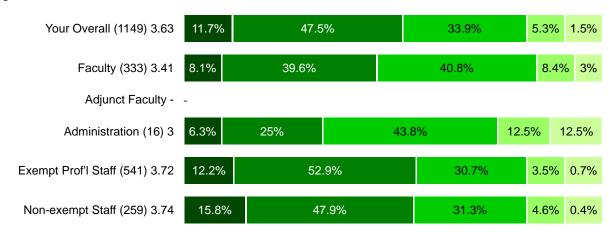


University of Denver

Benefit Satisfaction Report

Very Satisfied	Satisfied	Neutral	Dissatisfied	Very Dissatisfied

6. Life Insurance



7. Alternative Treatment Options



Exempt Prof'l Staff (380) 3.49

Non-exempt Staff (195) 3.44



Dissatisfied

48.7%

51.3%

Very

3.2%

5.1%

1.6%

1.5%

University of Denver

Benefit Satisfaction Report

		Satisfied			Dissati	istiea
8. Long-term Care						
	Your Overall (820) 3.38	7.9%	33.8%	49.1%	6.5%	2.7%
	Faculty (233) 3.16	4.3%	30%	48.1%	12.4%	5.2%
	Adjunct Faculty -	-				
	Administration (12) 3	8.3%	16.7%	50%	16.7%	8.3%

Satisfied

Neutral

Very

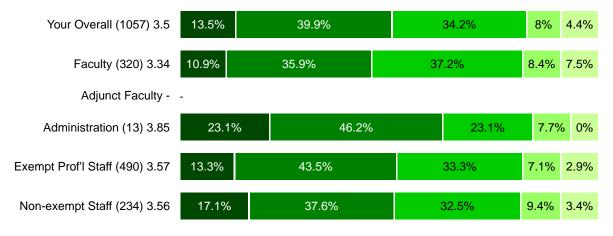
37.6%

31.8%

8.9%

10.3%

9. Prescription Drug Plan



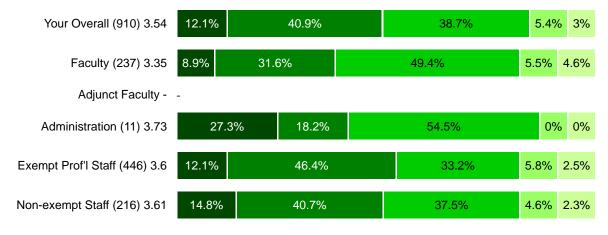


University of Denver

Benefit Satisfaction Report

	Very Satisfied	Satisfied	Neutral	Dissatisfied D		ry sfied
10. Voluntary Accidental Death & Dismember	erment Insur	rance				
Your Overall (971) 3.61	11.1%	44%		41.3%	2.4%	1.2%
Faculty (283) 3.47	9.9%	36.4%		47.7%	3.2%	2.8%
Adjunct Faculty -	-					
Administration (14) 3.43	7.1%	35.7%		50%	7.1%	6 0%
Exempt Prof'l Staff (452) 3.67	10.4%	49.1%		38.3%	1.8%	0.4%
Non-exempt Staff (222) 3.68	14.4%	43.7%		38.7%	2.3%	0.9%

11. Employee Assistance program (HCC)





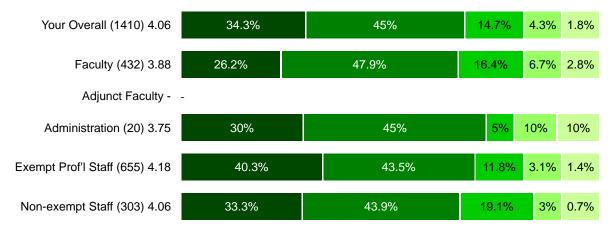
Verv

University of Denver

Benefit Satisfaction Report

	Satisfied	Satisfied	Neutral	Dissatisfied	Dissatisfied
12. Vacation/PTO					
Your Overall (1006) 3.94	28.9%		48.2%	13.1%	7.3% 2.5%
Faculty -	-				
Adjunct Faculty -	-				
Administration (17) 4.24	47.	1%	29.4%	23.59	0% 0%
Exempt Prof'l Staff (670) 3.9	28.4%		47%	14.2%	6.9% 3.6%
Non-exempt Staff (319) 4.01	29.2%		51.7%	10.39	8.5% 0.3%

13. Retirement Plan





University of Denver

Benefit Satisfaction Report

	Very Satisfied	Satisfied	Neutral	Dissatisfied	Ver Dissati	_
14. Tuition Waiver for employees						
Your Overall (1324) 4.29	47	%	39.6%	10.19	2.1%	1.2%
Faculty (373) 4.15	39.1%		43.2%	13.1%	2.7%	1.9%
Adjunct Faculty -	-					
Administration (17) 4.41	5	2.9%	35	5.3%	0%	6 0%
Exempt Prof'l Staff (626) 4.37	ξ	53%	35.	9% 7.59	2.4%	1.1%
Non-exempt Staff (308) 4.28	43.8	3%	42.9%	11.	7% 1%	0.6%

15. Tuition Waiver for family members



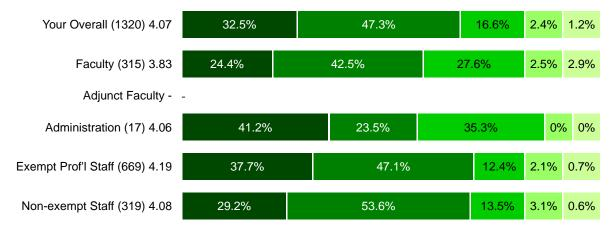


University of Denver

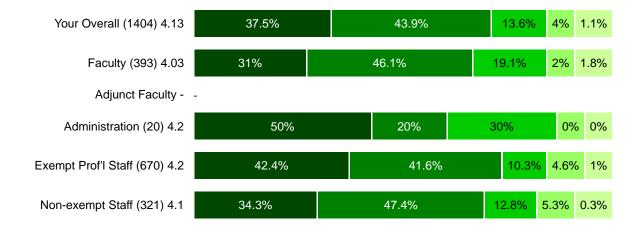
Benefit Satisfaction Report

Very Satisfied	Satisfied	Neutral	Dissatisfied	Very Dissatisfied

16. Sick Leave Policy



17. Holidays



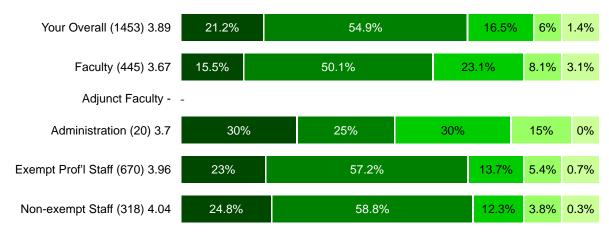


University of Denver

Benefit Satisfaction Report

	Very Satisfied	Satisfied	Neutral	Dissatisfied	Very Dissatisfied
40.51.71.0.11.4					
18. Flexible Spending Account					
Your Overall (984) 3.95	26.4%	2	15%	26.3%	1.3% 0.9%
Faculty (321) 3.85	23.7% 43		%	29.6%	1.9% 1.9%
Adjunct Faculty -	-				
Administration (15) 4.27	40%)	46.7%	3	.3% 0% 0%
Exempt Prof'l Staff (449) 4.06	30.5%		47.2%	20.9%	0.9% 0.4%
Non-exempt Staff (199) 3.82	20.6%	43.2%	6	34.2%	1.5% 0.5%

19. Overall Satisfaction with Benefits



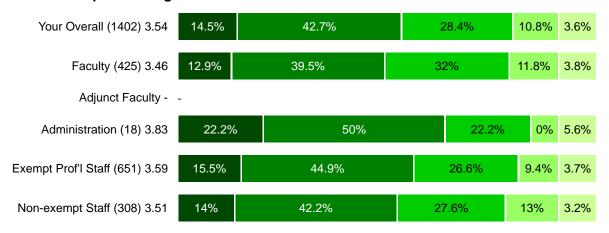


University of Denver

Benefit Satisfaction Report

Sa	Very atisfied	Satisfied	Neutral	Dissatisfied	Very Dissatisfied
----	------------------	-----------	---------	--------------	----------------------

20. Professional/Career Development Programs



21. Appointment Promotion & Tenure Process Clarity

Your Overall (438) 3.31	13.5%	38.6%	21.9%	17.4%	8.7%
Faculty (438) 3.31	13.5%	38.6%	21.9%	17.4%	8.7%

Adjunct Faculty - -

Administration - -

Exempt Prof'l Staff - -

Non-exempt Staff - -

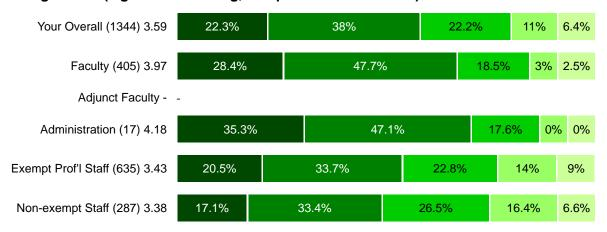


University of Denver

Benefit Satisfaction Report

	Very Satisfied			Dissatisfied	d Very Dissatisfie	
22. Physical Work Space Conditions						
Your Overall (1461) 3.54	18.5%	42.1%		19.8%	13.8%	5.8%
Faculty (452) 3.51	19%	40.5%		20.6%	12.4%	7.5%
Adjunct Faculty -	-					
Administration (20) 3.85	35%		35%	10%	20%	0%
Exempt Prof'l Staff (670) 3.53	18.2%	42.2%		42.2% 19.6%		5.2%
Non-exempt Staff (319) 3.56	17.2%	4	4.5%	20.1%	13.2%	5%

23. Flexible Work Arrangements (e.g. telecommuting, compressed work weeks)





Very

University of Denver

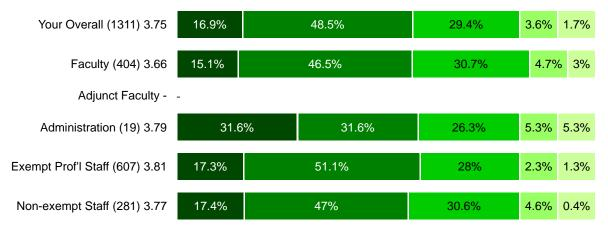
Benefit Satisfaction Report

	Very Satisfied	Satisfied	Neutral	Dissatisfied	Very		
24. Work/Life Balance Programs							
Your Overall (1311) 3.46	13.9%	37.8%		33.6%	10.1%	4.6%	
Faculty (383) 3.4	12.8%	35.5%		36%	10.2%	5.5%	
Adjunct Faculty -	-						

Very

Administration (16) 3.94	31.3	1.3% 31.3%		37.5%		0%		0%
Exempt Prof'l Staff (623) 3.46	13.3%		39% 32.3		32.3%	10.9	9%	4.5%
Non-exempt Staff (289) 3.53	15.6%		38.4%		33.2%	9'	%	3.8%

25. Retirement Planning/Services





University of Denver

Benefit Satisfaction Report

Satisfied Satisfied Neutral Dissatisfied Dissatisfied

26. Employee Activities (picnics, holiday celebrations, milestone rewards, community volunteer, etc.)



27. Employee Support Programs (employee discounts, Brown Bag Lunch and Learns, yoga, etc.)





University of Denver

Benefit Satisfaction Report

Very Satisfied Satisfied Neutral Dissatisfied Very Dissatisfied	ied
---	-----

28. Wellness Programs/Education and Initiatives

